

#### English Holiday Homework

Class - 1

Name	Roll No

1. Write about yourself:



- 2. Draw the picture of any pet animal and write any 5 sentence on it.
- 3. Make sentence with the following words:
  - a. Mat
- h Car
- c. Bat \_\_\_\_\_
- d. Table \_\_\_\_\_

**Reading Comprehension** 

Read the short passage and answer the questions.

#### My Camping Trip

Riya is going for camping with her family. They will sleep in a tent. They will swim and do fishing in the lake. She can't wait to dance and have dinner with her family near the bonfire.



Q.1	Where is Riya g	oing?	
	a) circus	b) camping	c) park
Q.2	Where will they	swim?	
	a) pond	b) lake	c) river
Q.3	Where are they	going to sleep?	
	a) living room	b) tent	c) hotel
Q4 S	earch and write an	y 2 naming words from the passage:-	

#### NOTE-

1-Do page no.8 to 29 in English cursive writing book.


## ST. MARY'S SENIOR SECONDARY SCHOOL, RUDRAPUR HOLIDAY HOMEWORK (2025-26) SUBJECT - HINDI

CLASS-1

	900-0000 090 000 00000000
NAME	ROLL No SIGNATURE
(1) मात्राओके	शब्दलिखिए–
आ	इ
<b>\$</b>	<del>和</del>
उ	
<b>ए-</b>	<del>ψ</del>
ओ	औ
अं	अ:
(2) संकेतोकी	सहायता से वाक्य पूरे करिए- (गरमी, आम, फलो, मीठा, राष्ट्रीय)
(क) यहएक	····
(ख) आमको -	राजाभी कहते हैं।
(ग) आमका स्व	गद होताहै।
(घ) यह	केमोसममें अताहै।
(ड) यहहमारा-	फलहै।
(3) पढ़करप्रश	मो के उत्तरदीजिए–
वहस्कूलमें मनलग	लड़की है वहसुबह जल्दी उठकर नहाकरस्वच्छ कपड़ेपहनकरस्कूलजाती है वहअपनी सहेली को सुप्रभातकहती है  ॥करपढ़ती है और दोस्तों के साथमस्ती भी करती है वहघरआकर अपने कामकरने के बाद अपने छोटे भाई के साथ वह दादी को शुभरात्रि बोलकर जल्दी सो जाती है
(क) प्रशन-री	नाकैसीलड्की है?
उत्तर	
(ख) प्रशन-	रीनासुबहस्कूलकैसेजातीहै?
उत्तर	
(ग) प्रशन-	वह अपनी सहेली को क्या कहती है ?

# (घ) प्रशन- रीनाघरपरिकसके साथखेलती है? (ड) प्रशन- रीनारातको दादी को क्या बोलती है?

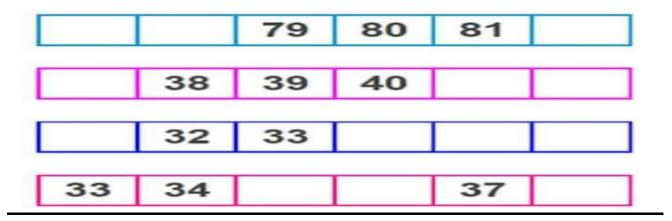
# (4)चित्रदेखकरवाक्यलिखिए



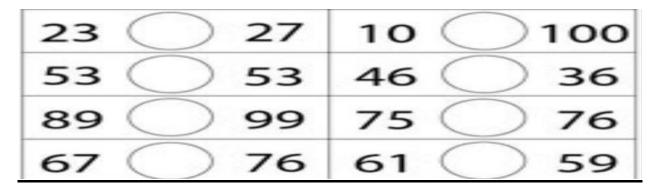
(क)	 	*
(ख)	 	
(ग)	 	
(घ)	 	
(5) फलो के नाम लिखिए-		
अन्य गृह कार्य –		

- 1- स्वर व्यंजन ,मात्राएँ और बारहखड़ी याद करिए|
- युलेख पुस्तिका का पेज नंबर 6 से 20 तक करिए |
  प्रतिदिन एक हिंदी कहानी पड़े और कॉपी में कराया कार्य याद करे |
- 4- मात्राओं का चार्ट बनाए।

#### 1-Fill in the missing numbers.




#### 2-Put the correct sign in the circle ( > < = ).



#### 3-Arrange the numbers in ascending order.

30	34	75	46	25	49
40	39	57	75	44	10
90	40	65	30	50	10

#### 4-How many fish?



## 5-Write the numbers which comes before, between, and after.

Before	Between	After
29	33 35	17
18	57	30
36	21 23	9
7	12 14	25

## 6-Arrange the numbers in descending order.

63	85,	17	99
$\cup$ $\cup$ $\cup$	$\omega_{\omega}$ ,	<b>_</b>	

## 7-Write the number names for the following numbers.

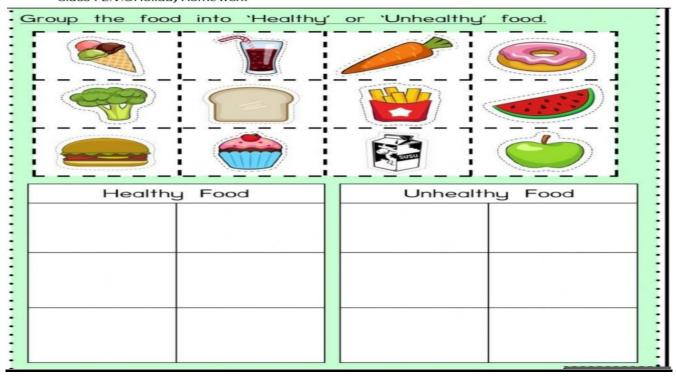
19	
23	
36	
49	

#### NOTE.

#### 8-Do page no. 24 to 30 in vidyarthi maths book.

#### 9-Make a Table chart using half of a chart paper as shown in the image below.





## Food We Eat

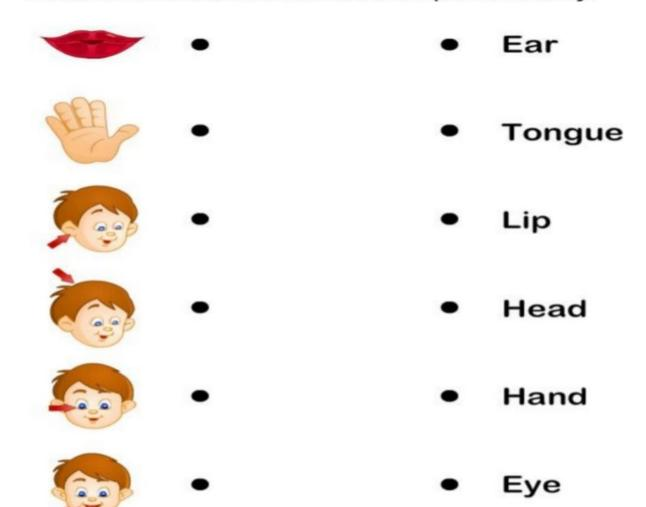
#### Circle the odd one out.

1.	apple	radish	banana	
2.	mango	orange	potato	
3.	onion	paneer	curd	
4.	pasta	milk	noodles	
5.	rice	wheat	rose	

## Identify the following food and write their names.

vegetables, milk, egg, fruits, butter, cheese

## Draw a line from each word to the correct part of the body.



## Note:

- Collect the pictures of five vegetarian and non vegetarian foods and paste them in your scrapbook.
- 2. Collect the pictures of different types of clothes and paste them in a scrapbook
- 3. Collect pictures of some festival and paste them in your scrapbook.
- 4. Learn all workdone in book and notebook.